# WHY CHOOSE **TATTOO** CONDENSATE PUMPS





#### **CONTENTS**

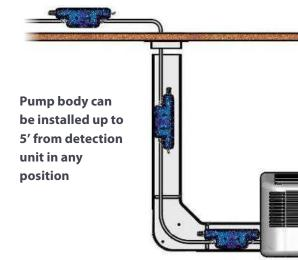
- 1. TATTOO Pump Body
- Plug & Play Detection Unit;
  5' Communication Wire Included
- 3. Connection Elbow
- 4. Ventilation Tube
- 5. Fixing Screws and Anchors
- 6. Double-sided Foam Adhesive



#### **FEATURES & BENEFITS**

- Near silent Less than 19 dB noise rating with built-in rubber absorbers
- Pre-wired alarm contact
- Factory-installed check valve
- Normally open/normally closed alarm 100V to 240V/8A
- Up to 25' vertical lift

- Can be installed up to 5' from detection unit in any position
- Thermal security of 230°F (110°C)
- Rigid Swiss quality standards -Engineered, manufactured and tested
- For systems up to 54,000 BTU




QUICK REFERENCE GUIDE				
Part Number	TATTOO16-120V	TATTOO16-230V		
Max Flow Rate	4.3 GAL/HR	4.3 GAL/HR		
Flow Rate at 3'	3.8 GAL/HR	3.8 GAL/HR		
Flow Rate at 10'	2.8 GAL/HR	2.8 GAL/HR		
Max Dry Suction Height	3.3′	3.3′		
Max Wet Suction Height	6.6′	6.6′		
Max Delivery Height	29.5′	29.5′		
Alarm Contact	NO/NC-120V / 8A	NO/NC-120V / 8A		
Pump Dimensions (L/W/H)	5.9" x 2.2" x 1.1"	5.9" x 2.2" x 1.1"		
Sensor Dimensions (L/W/H)	3.2" x 1.6" x 1.6"	3.2" x 1.6" x 1.6"		
Weight	15.5 oz	15.5 oz		
Power Supply	120V	230V		
Noise Level	<19 dBA	<19 dBA		



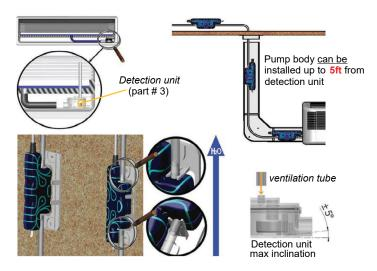
SUBMITTAL DATA SHEET   CONDENSATE PUMPS					
Job Name	Location				
Purchaser	Engineer				
Submitted To	Reference	Approval	Construction		
Submitted By					
Unit Designation	Schedule				
Construction	Date				

## **COMPONENTS**

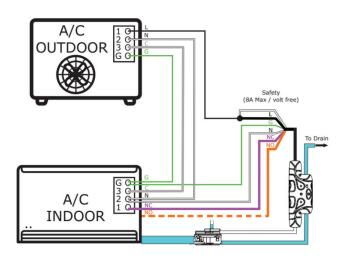
- 1. Electronic Board
- 3. Discharge & Check-Valve
- 2. Solenoid Pump
- 4. Suction



## **INSTALLATION OPTIONS**



# **WIRING - RESIDENTIAL**



## **WIRING - COMMERCIAL**

